

New Fernbank Elementary School Opening Grade Structure, Program and Attendance Boundary Study

Public Consultation Meeting

Thursday May 23rd, 2019 7:00 PM – 9:00 PM

Gymnasium
John Young Elementary School
5 Morton Drive
Ottawa



Table of Contents

		Page
1.	Introduction and Background	1
2.	Planning Considerations	1-2
3.	Working Group Meetings	2-3
4.	Proposed New Fernbank ES Attendance Boundary, Program, and Opening Grade Structure	3-4
5.	Proposed Revisions to Middle French Immersion Program Attendance Boundaries	4
6.	Next Steps	5
7.	Study Timeline	6
8.	General Location Map	7
9.	Proposed Attendance Boundary and Five Year Enrolment Projections	8-15
10.	Impact Summary by School	16-18
11.	Other Attendance Boundary Options Considered	19-23
12.	Question and Answer Section	24-26
13.	Supplementary Information	27
•	Core Study Schools Attendance Boundaries	28-32
•	• 31 October 2018 Status Quo Enrolments	33
•	2019-2025 Enrolment Projections – Status Quo	34-40
14.	Comment Sheet	41-42

Introduction and Background

This study has been initiated in order to set the attendance boundary, opening grade structure, and program offering for a future new Ottawa-Carleton District School Board (OCDSB) elementary school to be opened in the Fernbank development area of Stittsville.

The need for a new elementary school was first identified in 2008 as part of the City of Ottawa's Fernbank Community Design Plan (CDP). In total the CDP process resulted in the identification of a requirement for four future elementary school sites and one secondary school site.

In May 2018 the Board approved a list of updated capital priorities which included the opening of a new elementary school in the Fernbank development area as the highest ranked project. The identified planned opening date for the new school at that time was September 2020.

Capital funding for the construction of new schools has typically been provided to school boards by the Ministry of Education via an annual business case submission process. The last submission request date from the province was in June 2017.

Although we do not have funding in place for the construction of a new elementary school in Fernbank (nor information from the Ministry regarding when the next capital request will be received), the completion of a study to set the new school's program and attendance area will be beneficial given the timing of need.

Planning Considerations

Fernbank is a developing new residential area expected to contain close to 11,000 new homes at full build-out. As of the end of December 2018 permits had been issued for an estimated 2,350 new residential units within the community, leaving approximately 8,600 remaining to be built.

A majority of Kindergarten to Grade 6 students residing in Fernbank are currently directed to John Young Elementary School. The school is located at 5 Morton Drive within the Glen Cairn portion of Kanata South. John Young Elementary School is a dual-track program school which offers both an English Program with Core French and Early French Immersion.

In addition to serving students residing within the Fernbank development area, John Young Elementary School's attendance area also includes the neighborhood of Glen Cairn and the developing Trailwest Community.

As a result of accommodating students residing within the growing Fernbank Community in advance of the opening of a new school, John Young Elementary School is experiencing significant enrolment pressures. The school currently requires the use of 11 portable classrooms for instruction and accommodates an estimated 735 students in a building with a

pupil capacity of 547. Enrolment and the need for additional classroom space is expected to continue to grow until a new school in Fernbank can be opened.

One area that is not currently designated to John Young Elementary School, but is located within Fernbank, lies west of Robert Grant Avenue. This area is currently undeveloped. Future students from this area would be directed to the following schools: Westwind Public School (English Program with Core French and Early French Immersion); and A. Lorne Cassidy Elementary School (Middle French Immersion).

As indicated earlier, there are four elementary school sites identified for the OCDSB within the larger Fernbank CDP area. The General Location Map on Page 7 of the package provides approximate locations for these sites. Fernbank ES 1 is situated at the southwest corner of Cope Drive and Rouncey Road within the Blackstone subdivision. It is a 2.84 hectare parcel (approximately seven acres) located adjacent to a municipal park, and is the only elementary school site which is currently serviced and development-ready.

Given its status, the working assumption for the study was that the Fernbank ES 1 site will be the eventual location of the new elementary school. The Board is currently working toward acquisition of a school site.

It should also be noted that a New Stittsville Secondary School study is anticipated to commence in the fall of 2019. Capital funding for this new Grade 7 to 12 school has already been received from the Ministry of Education. Given its grade structure the study will include local schools serving both Intermediate (Grade 7 and 8) and Secondary (Grade 9 to 12) students.

Working Group Meetings

In January 2019 Board approved a study consultation plan and timeline for the setting of a grade configuration, program offering, and attendance boundary for a New Fernbank Elementary School.

As per the approved timeline a working group was formed and met during the winter and spring of 2019. The group was comprised of council representatives and Principals from potentially impacted schools, Board staff, and local community association members. Trustees who represent potentially affected school communities were also invited to attend the working group meetings.

During the course of the process input was sought from members regarding local area alignments and possible attendance boundaries. Projected enrolments were prepared by staff and a potential plan was presented. Other options were also examined. Input was provided by working group members on behalf of their respective parent councils and community associations.

Following discussion of the issues involved, the working group has endorsed the presentation of tonight's proposal for the purpose of receiving input from parents and guardians of students, and members of the broader community.

<u>Proposed New Fernbank ES Attendance Boundary, Program,</u> <u>and Opening Grade Structure</u>

A proposal has been prepared for your comment this evening. The scenario would not only provide Fernbank area students with access to a local elementary school, but would also reduce overcrowding at John Young Elementary School and reduce its future need for portable classrooms.

Under the proposal the New Fernbank Elementary School would offer a dual-track JK to Grade 6 English with Core French and Early French Immersion Program.

The new school would be anticipated to open for September 2021. The school would open with a JK to 5 grade structure and would progress to JK to 6 for the following school year (2022-2023). The JK to 5 opening grade structure is recommended in order to avoid students having to attend three different schools in three successive years. It would also permit grade 6 students who reside in the new school's proposed attendance boundary to complete their final year at John Young Elementary School.

It is anticipated that students at the new elementary school would feed to the New Stittsville Secondary School for Grades 7 to 12.

The new school's attendance boundary would be comprised of the entire portion of the John Young Elementary School boundary that is located west of Terry Fox Drive and the Carp River. That area is bounded by Hazeldean Road to the north, Iber Road and Robert Grant Avenue to the West, Fernbank Road to the south, and Terry Fox Drive and the Carp River to the East.

Upon opening, all JK to 5 students attending John Young Elementary School and residing in the New Fernbank Elementary School attendance boundary would be relocated to it in a block move. The new school would open with a projected 322 students. Enrolment is expected to increase each year thereafter reaching a total of 685 students by 2025.

The above block move would serve to alleviate significant pressure at John Young Elementary School. Under the proposal John Young Elementary School's enrolment would be reduced to 624 students for September 2021 (a building utilization rate of 114%), and further decrease for the following year as Grade 6 is added to the New Fernbank Elementary School.

Given the enrolment pressures currently being experienced at John Young Elementary School, staff is not proposing that a grandfathering provision be put in place for students who reside within the New Fernbank Elementary School attendance boundary area and wish to continue

their schooling at John Young Elementary School. A provision such as this would continue the accommodation pressures currently being experienced at John Young Elementary School, and would reduce enrolment at the newly opened school.

It should be noted that projecting enrolment for a new school can be challenging, and is impacted by a number of different factors and assumptions: student movement and choice, the rate of growth and development, and the presence or absence of other local school options. As such, enrolment figures for the new school could vary more than typical from those which have been projected.

<u>Proposed Revisions to Middle French Immersion Program</u> Attendance Boundaries

The working group also examined Middle French Immersion (MFI) program boundaries in the Fernbank Development area. MFI students residing east of Iber Road and Robert Grant Avenue are currently directed to Bridlewood Community Elementary School (Grades 4 to 6) and Glen Cairn Public School (Grades 7 and 8). MFI students residing west of Robert Grant Avenue are directed to A. Lorne Cassidy Elementary School (Grades 4 to 8).

The working group agreed that MFI boundaries in the area should be revised so that the entire Fernbank Development area is directed to the same set of schools for the program, located within the Stittsville area. To minimize disruption to students and families this change would be phased in.

Upon the opening of the New Fernbank Elementary School, all new Grade 4 MFI program students residing within the Fernbank Development area, and also a future residential development area located north of Hazeldean Road (West of Terry Fox Drive and the Carp River), would be directed to A. Lorne Cassidy Elementary School. The affected boundary area would phase out of Bridlewood Community E.S. and into A. Lorne Cassidy E.S., one grade per year thereafter.

MFI program students residing within the affected boundary area who are attending Bridlewood CES during the year prior to the opening of New Fernbank ES (and implementation of the change) would remain at Bridlewood CES until the completion of Grade 6.

As indicated above, the Grade 7 and 8 MFI program school for the Fernbank development area located east of Iber Road and Robert Grant Avenue is Glen Cairn Public School. That school will be part of the New Stittsville Secondary School Study expected to commence during the fall of 2019. Grade 7 and 8 MFI attendance boundaries in the Stittsville area will be reviewed as part of that study, having regard for decisions previously made which would impact feeder elementary school students.

Other Attendance Boundary Options Considered

Information regarding other options considered by the working group can be found beginning on Page 19 of the package.

Next Steps

The purpose of the Public Consultation Meeting tonight is to receive input from affected school communities and members of the public with regard to the presented proposal.

While all in attendance are encouraged to provide input tonight, feedback is appreciated throughout the remainder of the process. All correspondence received will be shared in its original form with Trustees. Should you wish to have your input considered during the formulation of the staff recommendation report, however, comments would be appreciated within the next two weeks.

Once input from the community is reviewed and potential revisions are considered, Planning Staff will prepare a report which will be presented to the Board's Committee of the Whole meeting on June 18, 2019. That meeting will include an opportunity for delegations from the public, and Trustee debate regarding staff's recommendations. The report will be posted to the Board's website prior to the meeting.

A final decision by the Board of Trustees regarding the study is currently scheduled to take place on June 24, 2019.

Comments and/or questions regarding the study may be sent in to the following:

Email: NewFernbankES@ocdsb.ca

Fax: 613-820-6968

Mail: New Fernbank Elementary School

Planning Department 133 Greenbank Road Ottawa ON K2H 6L3

Additional information and updates regarding the study process can be found on the Board's website (www.ocdsb.ca) under:

https://www.ocdsb.ca/new-fernbank-elementary-school

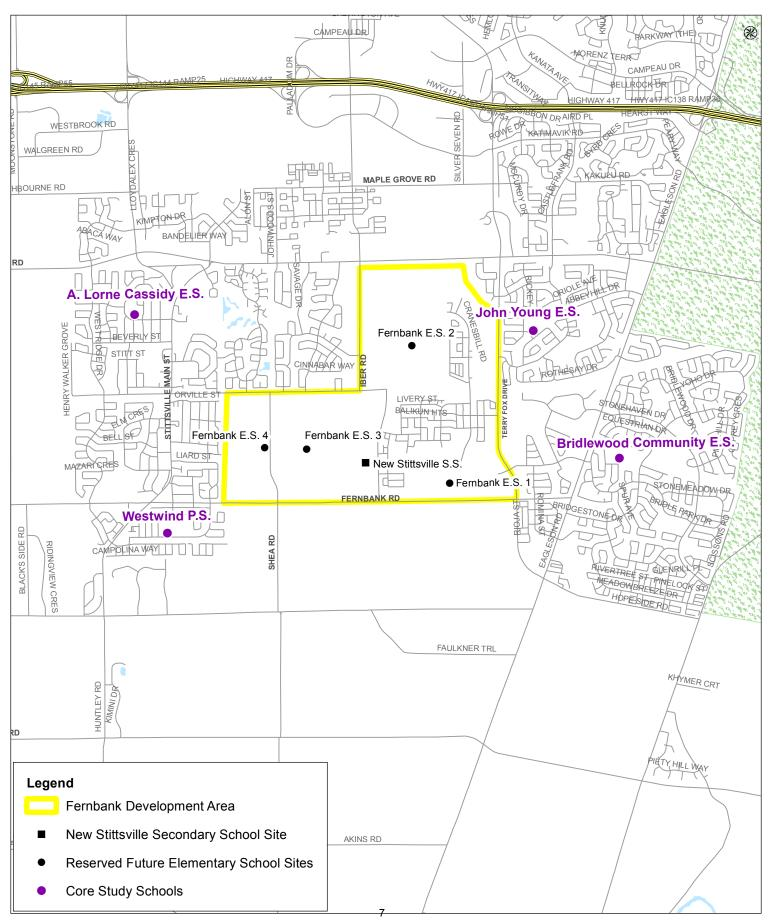


NEW FERNBANK ELEMENTARY SCHOOL STUDY TIMELINE

	Activity	Date
No	tice of Intention to Commence Study	
A	Board Approval of Study Consultation Plan and Timeline	January 29, 2019
Со	nsultative Stage	
>	Formation of Working Group	Late January 2019
>	Working Group Meeting #1	February 20, 2019
>	Working Group Meeting #2	March 21, 2019
~	Public Consultation Meeting	May 23, 2019
Re	commendation and Decision Making Stage	
>	Regular Committee of the Whole Meeting – Presentation of Staff Recommendation Report	June 18, 2019
>	Regular Board Meeting – Final Study Decisions	June 24, 2019
Со	mmunication and Implementation Stage	
>	Communication of Board Approved Decision	June & September 2019
>	Implementation of Board Approved Decision – School Opening	TBD



New Fernbank E.S. Study General Location Map



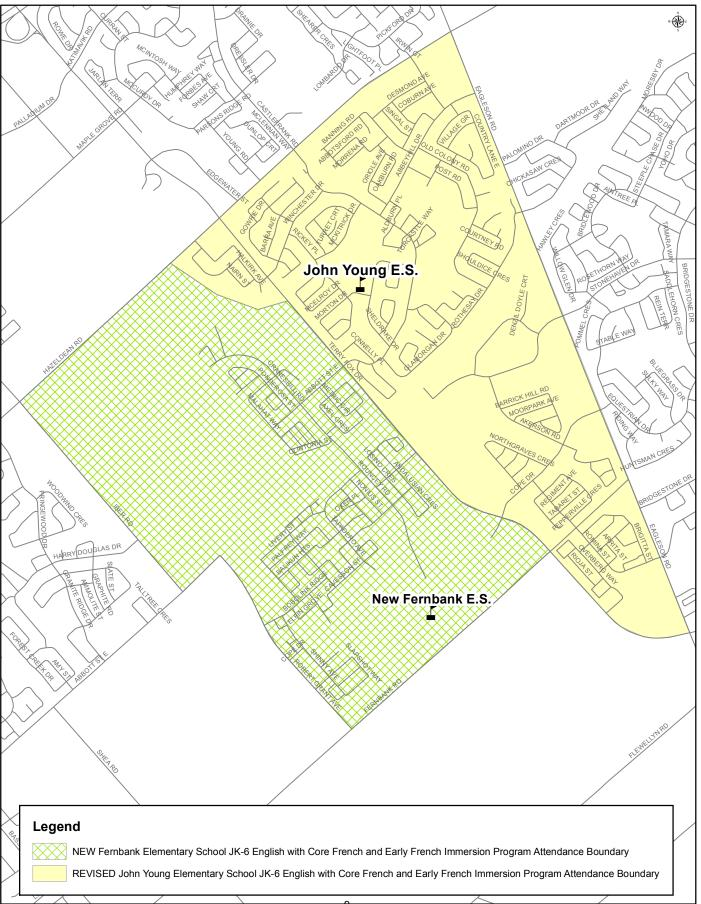
New Fernbank Elementary School

Proposed Attendance Boundary and Five Year Enrolment Projections

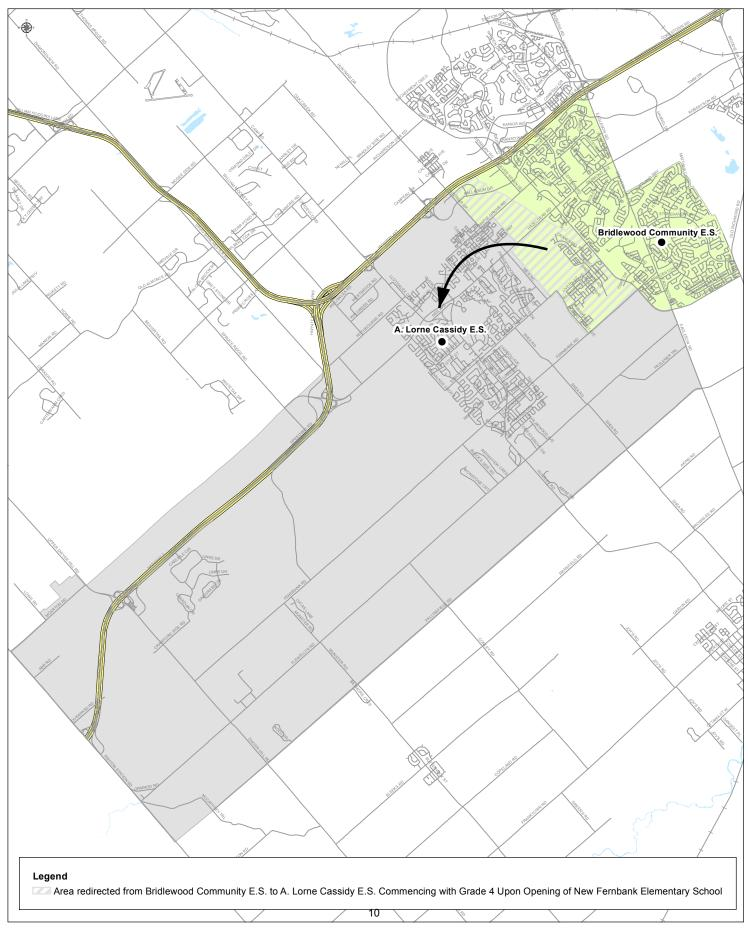
OTTAWA-CARLETON DISTRICT SCHOOL BOARD

Proposed Attendance Boundary

NEW Fernbank Elementary School JK-6 English Program with Core French and Early French Immersion Attendance Boundaries



Proposed Attendance Boundary RevisionsA. Lorne Cassidy E.S. and Bridlewood Community E.S. Middle French Immersion Program Attendance Boundaries



New Fernbank Elementary School Study

2021 Projected Enrolments

NEW Fembank ES 628 ENG 115 118 20 22 23 1 112 61.3% John Young ES Fell 1 15 18 20 22 23 1 112 98 61.3% Lohn Young ES Fell 1	School	Capacity	Capacity Program	YR1	YR2	-	2	က	4	5	ဖ	7	80	SE	Total	UF(%)
EFI C IN TOTAL SO S S S S S S S S S S S S S S S S S S			KGTN	69	53										112	
FFI 59 53 46 45 40 17 17 17 18 18 18 18 18 18 18 18 18 18 18 18 18	SE Vaccional MEM	809	ENG			15	18	20	22	23					98	F1 30/
KGTN 72 71 45 40 39 40 70 40 39 40 30 40 30 40 30 40 30 40 30 40 30 40 30 40 30 4	NEW GIIDAIN ES	070	EFI			31	27	20	17	17					112	0.10
FIGURE 172 71 24 32 30 31 49 1183 ENG EFI 58 54 52 46 41 47 70 62 60 624 Total 44 52 57 56 64 67 71 70 62 60 603 ENG EFI 7 18 12 18 10 11 17 10 61 ENG FI 8 10 18 22 14 18 12 32 323 MFI 9 10 12 18 10 11 17 10 61 ENG FI 18 18 10 11 17 10 61 ENG FI 18 18 10 11 17 10 61 ENG FI 18 18 18 10 11 17 10 61 ENG FI 18 18 18 10 11 17 10 61 ENG FI 18 18 18 18 10 11 17 10 62 MFI 18 18 18 18 18 18 18 18 18 18 18 18 18			Total	59	53	46	45	40	39	40					322	
FFI			KGTN	72	71										143	
FINE FINE FINE FINE FINE FINE FINE FINE	C	77.7	ENG			17	24	32	30	31	49				183	9
Total 72 71 75 78 84 76 72 96 96 96 96 96 96 96 9	Joint Toung ES	24/	EFI			58	54	52	46	41	47				298	. 14.1%
KGTN 44 52 11 12 18 10 18 22 14 18 12 96 EFI NFI 11 12 18 10 18 22 14 18 123 MFI 12 46 44 43 37 31 32 32 MFI 13 16 13 10 11 17 10 61 KGTN 44 52 57 56 64 67 71 70 62 60 60 KGTN 44 44 52 57 56 64 67 71 70 62 60 60 603 MFI 44 44 44 57 51 71 70 62 60 60 603 MFI 44 44 51 18 16 71 71 71 71 71 71 71 71			Total	72	71	75	78	84	92	72	96				624	
FOND EFI 11 12 18 10 18 22 14 18 22 14 18 123 96 123 MFI 1 <td></td>																
FNG FNG <td></td> <td></td> <td>KGTN</td> <td>44</td> <td>52</td> <td></td> <td></td> <td></td> <td></td> <td></td> <td></td> <td></td> <td></td> <td></td> <td>96</td> <td></td>			KGTN	44	52										96	
600 EFI 46 44 46 44 43 37 31 32 323 MFI 4 5 57 56 64 67 71 70 62 60 61 ASA ASA 55 57 56 64 67 71 70 62 60 603 ASA ASA 44 44 44 44 44 71 70 62 60 60 603 ASA ASA 458 67 71 70 62 60 70 603 ASA ASA 48 74 71 70 71 70			ENG			11	12	18	10	18	22	14	18		123	
Hotal 44 52 57 56 64 67 71 70 10 62 60 60 60 60 60 60 60 60 60 60 60 60 60	A. Lorne Cassidy ES	009	EFI			46	44	46	44	43	37	31	32		323	100.5%
Hotal KGTN 44 45 55 55 64 67 71 70 62 60 60 603 HGTN 44 44 44 44 44 44 44 44 44 44 44 44 44			MFI						13	10	11	17	10		61	
HGTN 44 44 11 16 13 10 11 17 97 ENG EFI 39 37 32 25 27 24			Total	44	52	25	99	64	29	71	70	62	09		603	
HGTN 44 44 44 12 18 16 13 10 11 17 97 ENG EFI 39 37 32 25 27 24	-					Ī					j					
Hore FIG. 12 18 16 13 10 11 17 97 HEIL ALL ALL ALL ST. SS. SS. SS. SS. SS. SS. SS. SS. SS.			KGTN	4	44										88	
Here to the first seed of the control of the contro			ENG			12	18	16	13	10	11			17	97	
HFI 44 44 51 55 48 54 57 51 77 421 KGTN 50 52 T 10 15 14 16 26 12	ridlewood Community ES	455	EFI			39	37	32	25	27	24				184	92.5%
Foral 44 44 51 55 48 54 57 51 71 421 421 421 421 421 421 421 421 421 42			MFI						16	20	16				52	
628 EFI SO 52 59 64 16 69 82 64 10 15 14 16 15 64 15 10 10 10 10 10 10 10 10 10 10 10 10 10			Total	44	44	51	55	48	54	22	51			17	421	
628 EFI Total 50 52 55 56 52 64 65 65 65 65 65 64 65 64 65 64 65 64 65 64 65 64 65 64 65 65 64 65 64 65 65 65 65 65 65 65 65 64 65 <t< td=""><td></td><td></td><td>KGTN</td><td>20</td><td>52</td><td></td><td></td><td></td><td></td><td></td><td></td><td></td><td></td><td></td><td>102</td><td></td></t<>			KGTN	20	52										102	
Total 50 52 59 58 61 69 82 64 300	O Printed M	oC 0	ENG			10	15	41	16	26	12				93	70 00/
50 52 59 58 61 69 82 64	O L DIIMANA	070	EFI			49	43	47	53	99	52				300	0.070
			Total	20	52	29	28	61	69	82	64				495	

Programs: ENG = English Program with Core French, EFI = Early French Immersion, MFI = Middle French Immersion, SE = Special Education Note: Projections assume a 2021 opening for the New Fernbank Elementary School.

Utilization (UF%) = Total enrolment/capacity.

New Fernbank Elementary School Study

2022 Projected Enrolments

KGTN 69 63 18 20 25 24 30 29 146 146 69.1% 18 20 25 24 30 29 17 156 69.1% 18 20 25 24 30 29 17 156 69.1% 18 20 25 24 30 30 33 32 141 141 141 18 18 141 14 15 15 15 16 108.8% 108.8% 108.8% 108.8% 108.8% 108.8% 108.8% 108.8% 108.8% 109.8% 1	O	apacity	Capacity Program	YR1	YR2	-	2	ო	4	က	ဖ	7	ω	SE	Total	UF(%)
FING			KGTN	69	63										132	
KGTN 71 37 34 27 20 17 36 46 37 46 37 46 46 46 46 46 46 46 46 46 47 46 47 47 47 48 4	,	000	ENG			18	20	25	24	30	29				146	60.1%
KGTN 71 70 4 52 45 46 47 46 46 47 46 47 46 47 46 47 46 47 46 47 46 47 46 47 46 47 46 47		070	EFI			37	34	27	21	20	17				156	0.60
KGTN 71 70 16 25 30 33 32 7 166 EFI 59 52 49 45 46 37 9 166 FFI 70 75 77 79 75 79 69 7 595 FNG 45 46 47 44 42 30 30 32 7 695 FNG 70 75 77 79 75 79 69 7 695 7 695 7 695 7 695 7 7 96 7 119 96 96 7 119 96 96 7 119 96 96 7 119 96 96 7 119 96 96 96 7 119 96 96 96 7 119 96 96 96 96 96 96 96 96 96 96 96<		•	Total	69	63	55	54	52	45	20	46				434	
KGTN 71 70 16 25 30 30 33 32 141 ENG 16 25 30 30 33 32 166 EFI 71 75 77 79 75 79 69 70 166 KGTN 45 51 77 79 75 79 69 71 168 EFI 71 70 75 77 79 75 79 69 70 595 MFI 71 70 75 77 79 69 71 69 70 69 KGTN 45 46 46 46 44 44 42 30 30 327 KGTN 43 48 51 53 70 69 71 62 63 60 KGTN 43 48 46 46 46 44 44 42 30 30																
EFIG 16 25 30 33 32 9 166 EFI 70 75 77 79 75 79 69 77 79 76 79 76 79 70 70 70 70 70 70 70 70 70 70 70 70 70 70 70 70 7		I	KGTN	71	70										141	
KGTN 45 45 45 46 45 46 45 46 47 46 37 30 30 288 KGTN 45 51 77 79 75 79 69 7 69 70 88 89 KGTN 45 51 7 74 12 18 22 14 119 96 96 MFI 45 46 46 44 42 30 30 17 19 19 96 97 18 66 97 11 10 <td< td=""><td>4</td><td>7.7</td><td>ENG</td><td></td><td></td><td>16</td><td>25</td><td>30</td><td>30</td><td>33</td><td>32</td><td></td><td></td><td></td><td>166</td><td>100 00/</td></td<>	4	7.7	ENG			16	25	30	30	33	32				166	100 00/
KGTN 45 51 75 79 79 69 9 96	.,	į	EFI			69	52	49	45	46	37				288	0.00.0%
KGTN 45 51 10 12 17 14 12 18 22 14 119 96 EFI 10 12 17 14 12 18 22 14 119 96 MFI 2 46 46 46 47 42 30 30 327 MFI 1 1 12 13 11 10 19 65 FFI 3 5 58 63 70 69 71 62 63 67 MFI 48 14 11 13 7 102 91 EFI 3 36 36 33 24 27 9 7 434 KGTN 43 46 54 63 51 58 7 434 FFI 10 17 20 14 16 27 9 104 EFI 55 55 </td <td></td> <td>1</td> <td>Total</td> <td>71</td> <td>70</td> <td>75</td> <td>77</td> <td>62</td> <td>75</td> <td>62</td> <td>69</td> <td></td> <td></td> <td></td> <td>262</td> <td></td>		1	Total	71	70	75	77	62	75	62	69				262	
KGTN 45 51 T 14 12 17 14 12 18 22 14 96 96 ENG T 45 46 46 44 42 30 30 30 31 119 MFI T 45 46 46 47 44 42 30 30 30 327 MFI T 51 55 58 63 70 69 71 60 71 10 96 KGTN 43 48 48 48 14 11 13 71 60 71 60 71 60 71 60 71 60 71 60 71 60 71 60 71 60 71 60 71 60 71 60 71 60 71 60 71 60 71 60 71 60 71 71 71 71 71																
ENG T 45 46 46 46 44 42 30 30 119 119 MFI Total 45 46 46 44 44 42 30 30 30 327 MFI 5 51 56 58 63 70 69 71 62 63 50 607 KGTN 43 48 5 58 63 70 69 71 62 63 607 KGTN 43 48 48 48 14 14 11 10 19 70 69 MFI 43 48 46 54 63 51 58 7 7 7 7 434 KGTN 55 55 54 54 63 51 58 7 7 7 7 434 FEI 7 7 7 7 7 7 7			KGTN	45	51										96	
MFI 45 46 46 44 44 42 30 30 327 MFI 45 51 55 58 63 70 69 71 62 63 65 KGTN 43 48 51 58 63 70 69 71 62 63 60 KGTN 43 48 48 11 18 18 11 13 7 60 EFI 7 7 7 7 7 7 7 7 10 MFI 7 18 18 14 11 13 7 11 10 10 MFI 7 48 54 63 51 58 7 7 11 434 KGTN 55 55 7 54 54 56 7 7 7 10 10 10 EFI 7 7 7 <t< td=""><td></td><td></td><td>ENG</td><td></td><td></td><td>10</td><td>12</td><td>17</td><td>14</td><td>12</td><td>18</td><td>22</td><td>14</td><td></td><td>119</td><td></td></t<>			ENG			10	12	17	14	12	18	22	14		119	
MFI 45 51 58 63 70 69 71 62 63 65 66 KGTN 48 51 55 58 63 70 69 71 62 63 607 KGTN 48 48 11 18 14 11 13 7 60 91 EFI 7 11 18 18 14 11 13 7 10 91 MFI 7 35 36 36 33 24 27 7 10 101 MFI 43 48 46 54 54 63 51 63 7 434 KGTN 55 55 45 54 63 51 7 7 434 FFI 7 48 48 54 64 65 7 7 7 104 FFI 7 7 7 7	9	009	EFI			45	46	46	44	44	42	30	30		327	101.2%
KGTN 43 54 63 70 69 71 62 63 607 FNG 43 48 48 48 48 48 48 48 46 54 54 51 63 7			MFI						12	13	11	10	19		65	
KGTN 43 48 11 18 18 14 11 13 17 102 EFI 3 36 36 33 24 27 17 102 MFI 43 48 46 54 63 51 58 17 434 KGTN 55 55 10 17 20 14 16 27 104 104 EFI 55 61 66 64 62 70 83 516 516			Total	45	51	55	58	63	70	69	71	62	63		209	
KGTN 43 48 1 18 18 14 11 13 91 ENG 1 11 18 18 14 11 13 17 102 MFI 1 13 24 27 10 191 MFI 43 48 54 54 63 51 58 17 191 KGTN 55 55 10 17 20 14 16 27 10 104 ENG 1 10 17 20 14 48 56 56 104 104 Total 55 55 61 66 64 62 70 83 10 104		=												ŀ		
ENG 11 18 14 11 13 17 102 EFI 35 36 36 33 24 27 17 191 MFI 1 1 16 16 18 7 191 MFI 43 48 46 54 63 51 58 7 50 KGTN 55 55 10 17 20 14 16 27 7 110 EFI 5 55 61 66 64 62 70 83 9 17 104			KGTN	43	48										91	
EFI 35 36 33 24 27 191 MFI 43 48 46 54 63 51 58 17 434 KGTN 55 55 10 17 20 14 16 27 10 10 ENG 1 55 55 61 66 64 62 70 83 10 104		I	ENG			11	18	18	14	11	13			17	102	
MFI 43 48 46 54 63 51 58 77 59 KGTN 55 55 7 7 7 7 7 7 7 7 7 10	4	455	EFI			35	36	36	33	24	27				191	95.4%
Total 48 46 54 63 51 58 17 434 KGTN 55 55 10 17 20 14 16 27 10 10 EFI 7 64 48 54 56 70 83 10 516			MFI						16	16	18				20	
KGTN 55 55 10 17 20 14 16 27 10 10 ENG 1 10 17 20 14 16 27 104 FFI 5 51 49 44 48 54 56 302 Total 55 55 61 66 64 62 70 83 516			Total	43	48	46	54	54	63	51	58			17	434	
ENG 10 17 20 14 16 27 104 EFI 51 49 44 48 54 56 302 Total 55 55 61 66 64 62 70 83 516			KGTN	55	55										110	
EFI 51 49 44 48 54 56 50 Total 55 55 61 66 64 62 70 83 516	•		ENG			10	17	20	14	16	27				104	ò
55 55 61 66 64 62 70 83		070	EFI			51	49	44	48	54	99				302	07.7.0
			Total	22	22	61	99	64	62	70	83				516	

Programs: ENG = English Program with Core French, EFI = Early French Immersion, MFI = Middle French Immersion, SE = Special Education Note: Projections assume a 2021 opening for the New Fembank Elementary School. Utilization (UF%) = Total enrolment/capacity.

New Fernbank Elementary School Study

UF(%)			%2'66					%6'86				201 8%	20.			04 20/	04.2%	
Total	96	123	330	49	298	89	104	197	09	450	292	337	475	1104	121	103	305	529
SE							17			17								
8		22	28	11	61													
7		18	34	10	62													
9		12	43	10	99		14	24	19	25		72	62	134		11	54	71
5		17	44	8	69		12	32	21	99		99	89	133		14	49	63
4		14	44	10	89		16	28	20	23		25	69	126		20	45	65
က		18	48		99		18	32		23		28	80	138		23	51	74
2		12	45		57		16	32		48		49	93	142		18	52	70
-		10	44		54		11	37		48		36	103	139		11	54	65
YR 2	52				52	46				46	142			142	61			61
YR 1	44				44	43				43	150			150	60			90
Program	KGTN	ENG	EFI	MFI	Total	KGTN	ENG	EFI	MFI	Total	KGTN	ENG	EFI	Total	KGTN	ENG	EFI	Total
Capacity			009					455				5.47	ì			979	070	
School			A. Lorne Cassidy ES					Bridlewood Community ES				SH sais/	0			OC FORM		

Programs: ENG = English Program with Core French, EFI = Early French Immersion, MFI = Middle French Immersion, SE = Special Education Utilization (UF%) = Total enrolment/capacity.

New Fernbank Elementary School Study

UF(%)			100.0%					101.1%				217 8%	20.5			\00 C0	06.07%	
Total	96	120	334	90	600	89	105	205	61	460	312	357	909	1175	131	114	314	559
SE							17			17								
8		18	32	11	61													
7		12	34	6	55													
9		18	43	6	70		15	32	19	99		75	64	139		15	49	64
5		17	44	10	71		14	98	21	71		89	72	140		21	46	29
4		15	45	11	71		15	36	21	72		60	74	134		23	52	75
က		18	47		65		16	31		47		63	98	149		24	53	77
2		12	44		56		17	34		51		53	100	153		19	55	74
-		10	45		55		11	36		47		38	110	148		12	29	71
YR 2	51				51	46				46	152			152	99			99
YR 1	45				45	43				43	160			160	65			65
Program	KGTN	ENG	EFI	MFI	Total	KGTN	ENG	EFI	MFI	Total	KGTN	ENG	EFI	Total	KGTN	ENG	EFI	Total
Capacity			009					455				5/17	i S			000	070	
School			A. Lorne Cassidy ES					Bridlewood Community ES				\ \ \ \ \ \ \ \ \ \ \ \ \ \ \ \ \ \ \) 1 2 3 3 3 3 3 3 3 3 3 3			SQ Fainted M	Westwild Po	

Programs: ENG = English Program with Core French, EFI = Early French Immersion, MFI = Middle French Immersion, SE = Special Education Utilization (UF%) = Total enrolment/capacity.

New Fernbank Elementary School Study

UF(%)			100.2%					102.2%			7		%0 800	0/6:075			\0 \frac{1}{2}	90.7.	
Total	96	119	335	51	601	89	106	207	63	465		332	380	540	1252	142	130	335	209
SE							17			17									
&		12	33	10	55														
7		18	34	8	09														
9		18	43	11	72		17	36	20	73			78	89	146		22	46	89
2		18	45	11	74		13	32	22	02			73	22	150		24	23	77
4		14	45	11	70		14	32	21	67			65	62	144		24	54	78
က		17	46		63		17	34		51			67	93	160		26	22	83
7		12	45		22		17	34		51			56	106	162		21	09	81
~		10	44		54		11	36		47			41	117	158		13	92	78
YR 2	52				52	46				46		162			162	72			72
YR 1	44				44	43				43		170			170	70			70
Program	KGTN	ENG	EFI	MFI	Total	KGTN	ENG	EFI	MFI	Total		KGTN	ENG	EFI	Total	KGTN	ENG	EFI	Total
Capacity			009					455					547	Ì			000	070	
School			A. Lorne Cassidy ES					Bridlewood Community ES					\ \ \ \ \ \ \ \ \ \ \ \ \ \ \ \ \ \ \	0 1 5 5 5 5 5 5 5 5 5 5 5 5 5 5 5 5 5 5					

Programs: ENG = English Program with Core French, EFI = Early French Immersion, MFI = Middle French Immersion, SE = Special Education Utilization (UF%) = Total enrolment/capacity.

New Fernbank Elementary School

Impact Summary by School

Impact Summary by School

New Fernbank Elementary School

(JK to Grade 6 English and Early French Immersion)

- The new school has a potential opening date of September 2021, and an opening grade structure of JK to Grade 5. The school would offer a dual-track English and Early French Immersion program. Grade 6 would phase in for the following September.
- The new school's attendance boundary area would consist of the area that is bounded by Hazeldean Road to the north, Iber Road and Robert Grant Avenue to the west, Fernbank Road to the south, and Terry Fox Drive and the Carp River to the east.
- Upon opening, all JK to Grade 5 students at John Young E.S. that reside within the New Fernbank E.S. attendance boundary area would be block-moved to the new school.
- The new school is projected to open with 322 students in 2021. By 2025, the enrolment would rise to a projected 685 students.

John Young Elementary School

(Continues as JK to Grade 6 English and Early French Immersion)

- The John Young E.S. attendance boundary area is reduced upon the opening of the New Fernbank E.S. to exclude the area that is bounded by Hazeldean Road to the north, Iber Road and Robert Grant Avenue to the west, Fernbank Road to the south, and Terry Fox Drive and the Carp River to the east.
- Upon the opening of the New Fernbank E.S., John Young E.S. Grade 6 students residing in the boundary area noted above would remain at the school for their final year.
- As a result of changes under the proposed plan, enrolment at John Young E.S. is anticipated to decrease significantly, and then stabilize over the next several years. For 2025 the school is projected to have a total of 567 students (a utilization rate of 104%).

Bridlewood Community Elementary School

(Continues as JK to Grade 6 English, Early French Immersion, and Grade 4-6 Middle French Immersion)

- Upon the opening of the New Fernbank E.S. the Bridlewood Community E.S. Middle French Immersion program attendance boundary is reduced to exclude the Fernbank Development area, and also a future residential development area north of Hazeldean Road (west of Terry Fox Drive and the Carp River).
- This boundary change would commence with Grade 4 upon the opening of the New Fernbank E.S., and would add a grade per year thereafter.
- Impact on the school's enrolment as a result of proposed changes under the plan is expected to be minimal.

A. Lorne Cassidy Elementary School

(Continues as JK to Grade 8 English and Early French Immersion and Grade 4-8 Middle French Immersion)

- The A. Lorne Cassidy E.S. Middle French Immersion attendance boundary is expanded to include the entire Fernbank development area, and also a future residential development area north of Hazeldean Road (west of Terry Fox Drive and the Carp River).
- This boundary change would commence with Grade 4 upon the opening of the New Fernbank E.S., and would add a grade per year thereafter.
- Impact on the school's enrolment as a result of proposed changes under the plan is expected to be minimal.

Westwind Public School

(Continues as JK to Grade 6 English and Early French Immersion)

Under the proposal there are no changes to Westwind P.S.

New Fernbank Elementary School

Other Attendance Boundary Options Considered

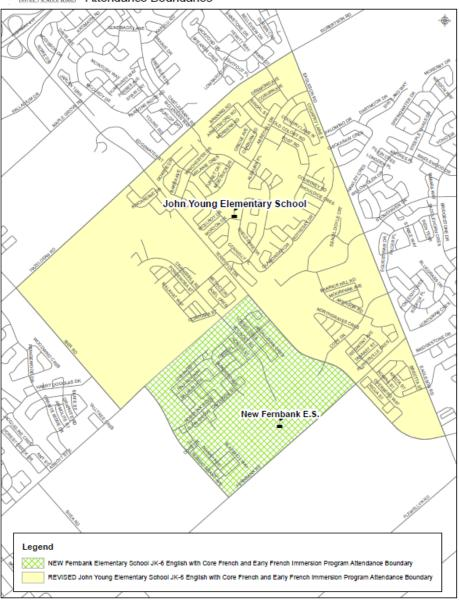
Other Attendance Boundary Options Considered

1. Staff and Working Group members analyzed an attendance boundary for the New Fernbank E.S. that would comprise only the portion of the John Young E.S. boundary area that is bounded by the Trans Canada Trail to the north, Robert Grant Avenue to the west, Fernbank Road to the south, and Terry Fox Drive to the east (see map below).



Other Attendance Boundary Option Considered

NEW Fernbank Elementary School JK-6 English Program with Core French and Early French Immersion Attendance Boundaries

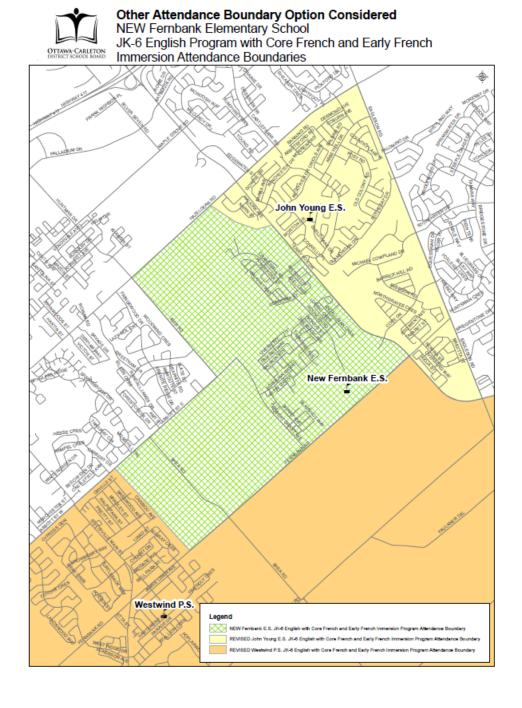


Enrolment and Accommodation Summary:

- Under this option the new elementary school in Fernbank would be forecast to open in 2021 with a total of 234 students, a facility utilization rate of just over 37% enrolment at the new school would be projected to increase to 449 students by 2025, a utilization rate of 71.5% (figures assume a JK to 5 opening grade structure).
- Enrolment at John Young E.S. would be reduced to a projected 712 students for 2021 and 803 students for 2025 (a facility utilization rate of 146.8%).
- The need for a significant number of portable classrooms on site at John Young E.S. would continue to exist until a second new elementary school in Fernbank could be funded and opened.

This option was not preferred as it would not sufficiently reduce the existing accommodation pressures experienced at John Young Elementary School. The smaller attendance boundary area would also result in a lower utilization rate for the New Fernbank Elementary School for a longer period of time. It would serve to limit access to a new school building for a significant number of students in Fernbank who live within close proximity to it within the northern portion of the development.

2. Staff and Working Group members considered an attendance area for the New Fernbank E.S. that would comprise the entire Fernbank development area. This option would include portions of both the existing John Young E.S. and Westwind P.S. boundary areas (see map below).



Enrolment and Accommodation Summary:

- Under this option the new school in Fernbank would open with a projected enrolment of 350 students in 2021 this would increase rapidly to 834 students and a utilization rate of 132.8% by 2025 (figures assume a JK to 5 opening grade structure).
- Enrolment at John Young E.S. would be significantly reduced (624 students projected for 2021, and 567 for 2025 a utilization rate of 103.7%).
- Projected enrolment at Westwind P.S. would be reduced to 467 students in 2021 and 458 students in 2025 – a utilization rate in the 70-75% range.
- Portable classrooms would likely be required for instruction on the New Fernbank Elementary School site as early as 2024.
- The number of portable classrooms required at the John Young E.S. site would be significantly reduced.

This option was not preferred. Although it would serve to reduce enrolment at John Young E.S., it would also significantly impact enrolment at Westwind P.S. which is not experiencing accommodation pressures.

Question and Answer Section

Question & Answer Section

Q – When will the New Fernbank E.S. open?

A – The need for a new Fernbank Elementary School has been identified as the number one capital priority of the Board. Funding for the construction of new schools has typically been provided to school boards by the Ministry of Education via an annual business case submission process. The last submission request from the province was made in June 2017. For the purpose of this study, the anticipated opening date for the new school is September 2021.

Q – Will you consider permitting students who are directed to the New Fernbank E.S. to remain at John Young E.S.?

A – The proposal would open the new school with a JK to 5 grade structure. Grade 5 students attending John Young E.S. (in the year prior to opening) who reside within the new school's attendance area would stay at that school for Grade 6.

Permitting younger students to remain at John Young E.S. would reduce the new school building's enrolment for a number of years, and would also not alleviate accommodation pressures at John Young E.S.

Q - Will the New Fernbank E.S. attendance boundary change when a second elementary school is opened in the community in the future?

A – As indicated earlier in the package, the OCDSB has a number of additional school sites identified within the Fernbank CDP area. The timing of need for a second elementary school will be determined by the rate of residential and enrolment growth experienced. When that next school is funded and opened, the New Fernbank E.S. attendance boundary will have to be adjusted and right-sized for the longer-term.

Q - Will John Young E.S. continue to be overcrowded once the New Fernbank E.S. opens?

A – Enrolment at John Young E.S. is expected to decrease upon the opening of the New Fernbank E.S., and stabilize in the 100% utilization range.

Q – Why is the New Fernbank E.S. not opening as a JK-8 facility?

A – The OCDSB has received Ministry funding for a New Grade 7-12 Stittsville Secondary School. Although this would be confirmed as part of an upcoming study, it is anticipated that grade 6 students at New Fernbank E.S. would be directed to this new school for Grades 7 to 12.

Q – Why is there a proposed change to Middle French Immersion program attendance boundaries at Bridlewood Community E.S. and A. Lorne Cassidy E.S.?

A - The changes to the Middle French Immersion boundaries in the area have been proposed so that the entire Fernbank development area is directed to one school for the program. Another factor to consider is future intermediate and secondary feeding patterns, as it is anticipated that the New Stittsville Secondary School will include Fernbank and the Village of Stittsville.

Q - Under the proposed plan would my child's currently designated secondary school change?

A – Under the proposal, both the Intermediate and Secondary school feeding patterns would remain unchanged for students directed to John Young E.S. It is anticipated that New Fernbank E.S. students would feed to the New Stittsville Secondary School for Grades 7 to 12.

Q – How would the naming of the New Fernbank E.S. be determined?

A - The OCDSB has a policy and procedure which outlines key elements to be followed in the process of naming a new school. The Superintendent of Instruction would establish a School Naming Task Force for the new school, and would ultimately recommend an appropriate name.

The School Naming Task Force (comprised of a number of representatives) would recommend a proposed name to Senior Staff at the Board, along with a list of alternative names. They would in turn provide a recommendation report to the appropriate Board Standing Committee for review and discussion. The report which includes a proposed name and possible alternatives would include background information for the consideration of the Board of Trustees.

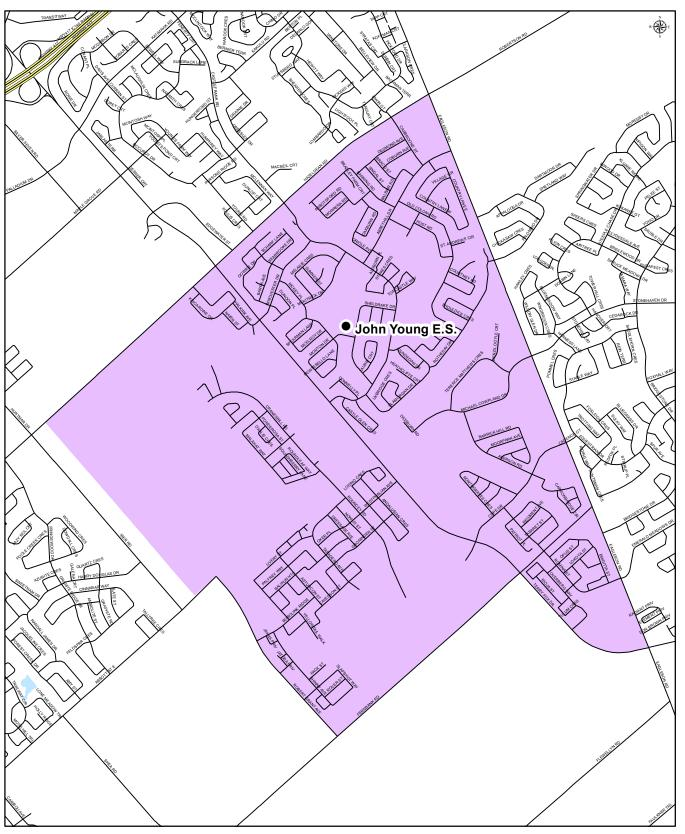
Supplementary Information



JOHN YOUNG ELEMENTARY SCHOOL

Junior Kindergarten to Grade 6

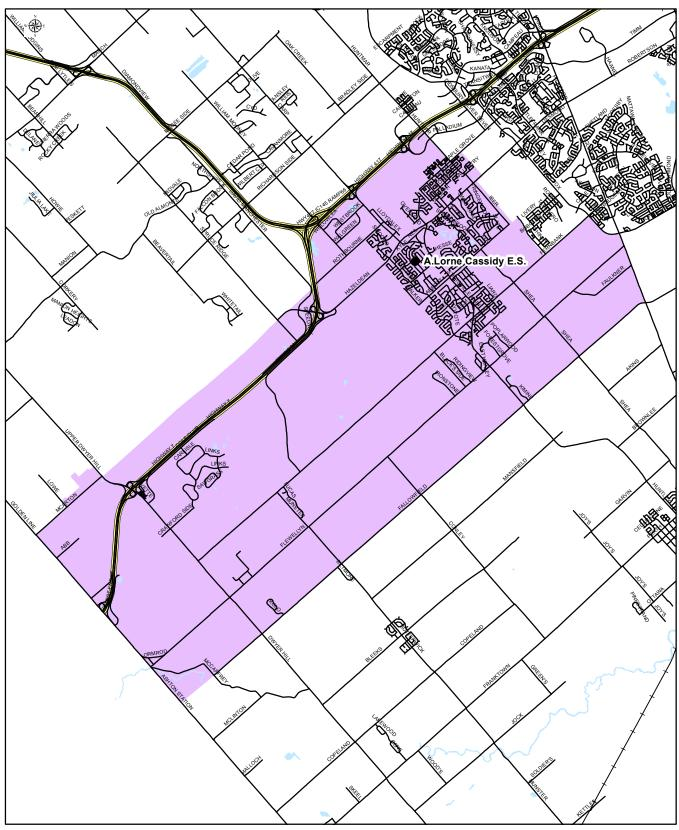
OTTAWA-CARLETON English Program with Core French and Early French Immersion Attendance Boundary



John Young Elementary School 5 Morton Drive Kanata, Ontario K2L 1W7 (613) 836-5987



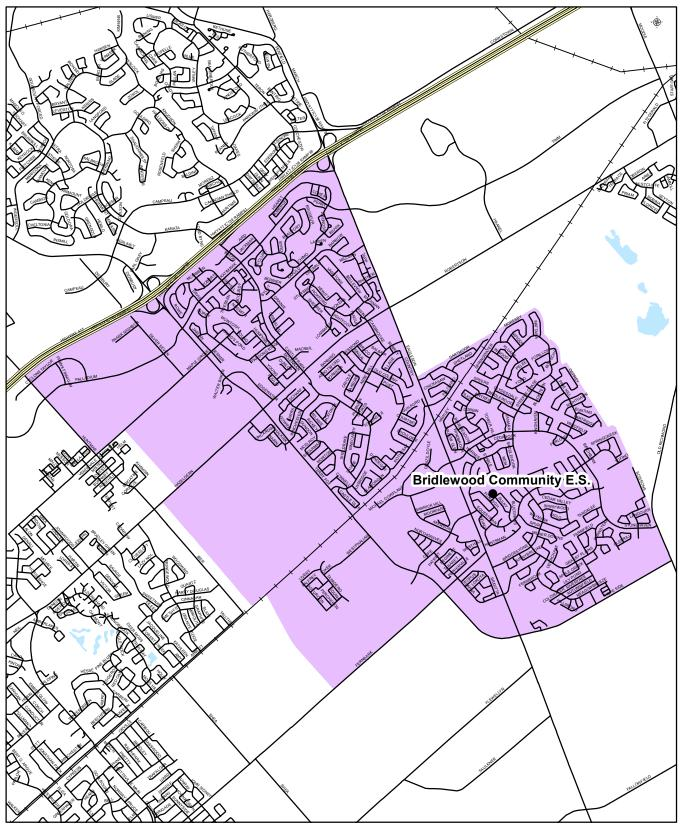
A. LORNE CASSIDY ELEMENTARY SCHOOL Grade 4 to 8 Middle French Immersion Attendance Boundary



A.Lorne Cassidy Elementary School 27 Hobin Street Stittsville, Ontario K2S 1G8 (613) 831-3434



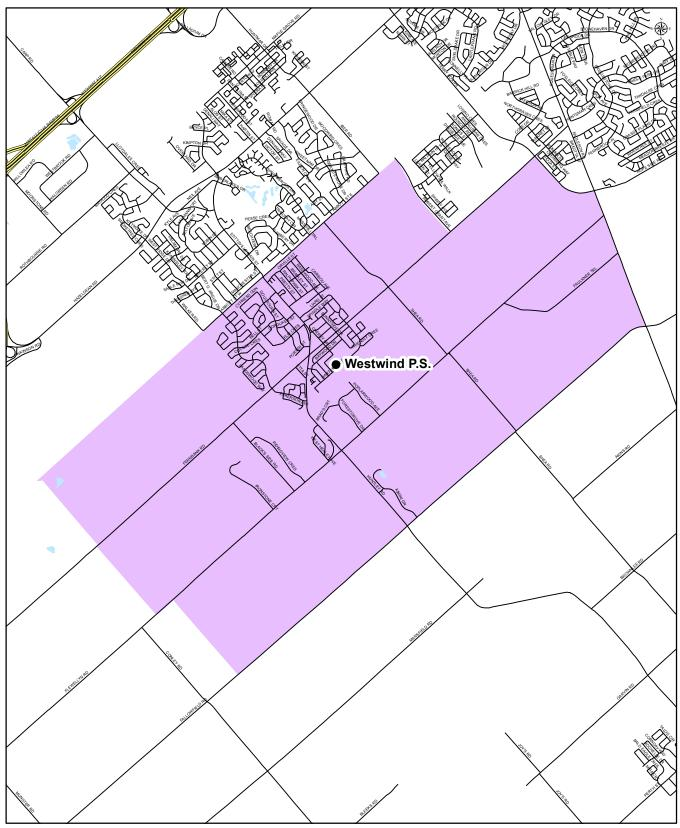
BRIDLEWOOD COMMUNITY ELEMENTARY SCHOOL Grade 4 to 6 Middle French Immersion Attendance Boundary



Bridlewood Community Elementary School 63 Bluegrass Drive Kanata, Ontario K2M 1G2 (613) 591-3683



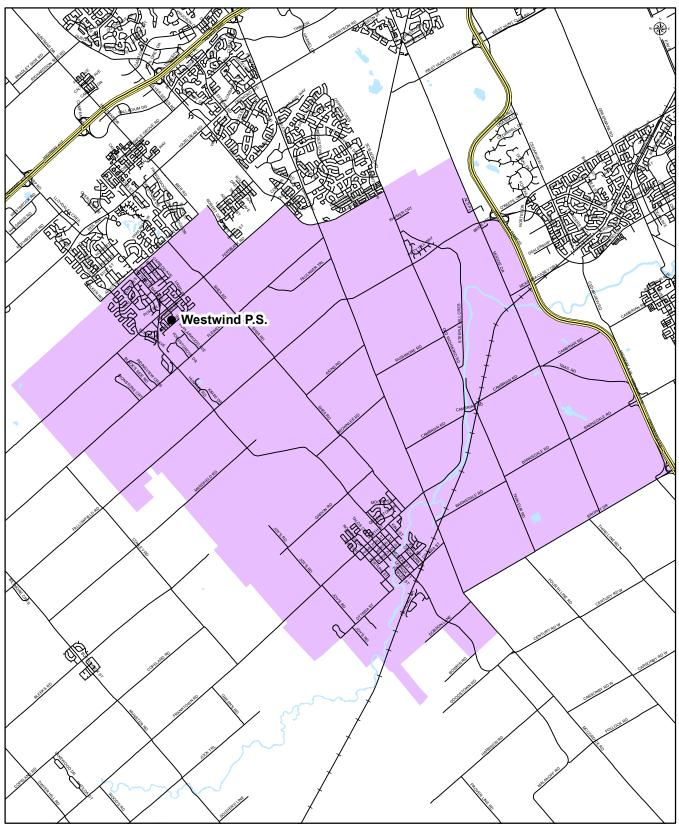
WESTWIND PUBLIC SCHOOL Junior Kindergarten to Grade 6 English Program with Core French Attendance Boundary



Westwind Public School 111 Hartsmere Drive Stittsville, Ontario K2S 2G1 (613) 831-7840



WESTWIND PUBLIC SCHOOL Junior Kindergarten to Grade 6 Early French Immersion Attendance Boundary



Westwind Public School 111 Hartsmere Drive Stittsville, Ontario K2S 2G1 (613) 831-7840

New Fernbank Elementary School Study

31 October 2018 Enrolments

UF(%)			97.5%					80.2%				134.4%	2			70C 30	07.70	
Total	92	116	313	61	585	92	90	137	46	365	210	208	317	735	88	120	327	535
SE							17			17		5		5				
∞		18	23	6	50													
7		10	33	18	61													
9		19	47	8	74		6	18	6	36		33	32	92		36	28	94
ı,		17	43	6	69		14	15	17	46		41	45	86		21	64	85
4		11	40	17	68		14	25	20	29		35	47	82		27	20	77
က		22	40		62		12	24		36		34	52	86		11	51	62
2		12	43		22		14	28		42		33	9	86		19	54	73
1		2	44		51		10	27		28		27	9/	103		9	09	99
YR 2	51				51	45				45	103			103	47			47
YR 1	44				44	47				47	107			107	41			41
Program	KGTN	ENG	EFI	MFI	Total	KGTN	ENG	EFI	MFI	Total	KGTN	ENG	EFI	Total	KGTN	ENG	EFI	Total
Capacity Portables			4					0				7	=			C	>	
Capacity			009					455				577	Š			909	070	
School			A. Lorne Cassidy ES					Bridlewood Community ES				\ \ \ \ \ \ \ \ \ \ \ \ \ \ \ \ \ \ \				SQ pointed M		

Programs: ENG = English Program with Core French, EFI = Early French Immersion, MFI = Middle French Immersion, SE = Special Education Portable numbers reflect those required for instruction as of fall 2018.

Utilization (UF%) = Total enrolment/capacity.

New Fernbank Elementary School Study

UF(%)			%9.66					87.3%				117 5%	200			/6/	90.4%	
Total	26	114	322	64	262	26	96	151	53	397	222	233	352	807	88	103	314	505
SE							17			17								
8		10	31	20	61													
7		19	38	7	64													
9		18	42	10	70		17	15	16	48		47	42	89		22	64	98
5		13	40	17	70		12	24	21	22		42	49	91		28	50	78
4		18	38	10	99		10	25	16	51		35	48	83		11	51	62
က		18	45		63		14	27		41		42	09	102		26	54	80
2		8	44		52		15	25		40		39	74	113		11	50	61
-		10	44		54		11	35		46		28	62	107		2	45	50
YR 2	51				51	51				51	108			108	43			43
YR 1	46				46	46				46	114			114	45			45
Program	KGTN	ENG	EFI	MFI	Total	KGTN	ENG	EFI	MFI	Total	KGTN	ENG	EFI	Total	KGTN	ENG	EFI	Total
Capacity			009					455				777	i S			800	070	
School			A. Lorne Cassidy ES					Bridlewood Community ES				0 2 2 2 3 3 3 4 3 5 7	D 1				Westwild Po	

Programs: ENG = English Program with Core French, EFI = Early French Immersion, MFI = Middle French Immersion, SE = Special Education Utilization (UF%) = Total enrolment/capacity.

New Fernbank Elementary School Study

UF(%)			%2'66					91.4%				159.6%	200			70 70/	0.1.01	
Total	86	120	324	99	598	91	96	174	22	416	238	254	381	873	26	100	297	494
SE							11			17								
æ		19	98	8	63													
7		18	34	6	61													
9		14	39	19	72		15	24	19	28		48	46	94		59	20	62
5		21	38	10	69		6	24	17	90		42	09	62		11	52	63
4		14	43	10	29		12	28	19	69		44	99	100		26	22	81
ဗ		12	46		28		15	25		40		20	69	119		16	52	89
7		12	44		99		16	33		49		41	22	118		6	46	22
1		10	44		54		12	40		52		29	83	112		6	42	51
YR 2	53				53	20				20	115			115	20			20
YR 1	45				45	41				14	123			123	47			47
Program	KGTN	ENG	EFI	MFI	Total	KGTN	ENG	EFI	MFI	Total	KGTN	ENG	EFI	Total	KGTN	ENG	EFI	Total
Capacity			009					455				5.47	ì			900	070	
School			A. Lorne Cassidy ES					Bridlewood Community ES				A pairo V adol	0			OC FORM		

Programs: ENG = English Program with Core French, EFI = Early French Immersion, MFI = Middle French Immersion, SE = Special Education Utilization (UF%) = Total enrolment/capacity.

New Fernbank Elementary School Study

UF(%)		8.66							93.4%				172 9%	0/6:37			70 00/	0.070	
Total	96	123	323	22	599		88	26	184	26	425	256	280	410	946	102	63	300	495
SE								11			17								
œ		18	32	10	09														
7		14	31	11	62														
9		22	28	11	20			11	24	16	51		49	47	96		12	52	64
5		18	43	10	71			10	27	20	25		53	89	111		56	99	82
4		10	44	6	63			13	25	20	28		52	63	115		16	53	69
3		18	46		64			91	32		48		52	72	124		14	47	61
2		12	44		99			18	28		22		43	18	124		15	43	58
1		11	46		22			12	68		51		31	68	120		10	49	59
YR 2	52				52		44				44	124			124	25			52
YR 1	44				44		44				44	132			132	09			20
Program	KGTN	ENG	EFI	MFI	Total		KGTN	ENG	EFI	MFI	Total	KGTN	ENG	EFI	Total	KGTN	ENG	EFI	Total
Capacity			009						455				5.47	ř			000	070	
School		A. Lorne Cassidy ES					Bridlewood Community ES				A pairo V adol	0			OC FORM				

Programs: ENG = English Program with Core French, EFI = Early French Immersion, MFI = Middle French Immersion, SE = Special Education Utilization (UF%) = Total enrolment/capacity.

New Fernbank Elementary School Study

UF(%)		8.66							97.1%				188 1%	2			%C C0	02.70	
Total	96	119	327	22	599		91	102	191	28	442	274	312	443	1029	110	104	302	516
SE								17			17								
8		14	30	19	63														
7		22	90	10	62														
9		18	42	11	71			13	27	18	28		61	54	115		27	99	83
5		12	44	6	92			11	24	20	22		63	99	129		16	54	20
4		14	44	8	99			14	33	20	29		54	99	120		14	48	62
3		17	46		63			18	98		54		22	92	130		20	44	64
2		12	46		28			18	98		54		45	98	131		41	49	99
1		10	45		22			11	32		46		34	96	130		10	51	61
YR 2	51				51		48				48	133			133	22			55
YR 1	45				45		43				43	141			141	22			22
Program	KGTN	ENG	EFI	MFI	Total		KGTN	ENG	EFI	MFI	Total	KGTN	ENG	EFI	Total	KGTN	ENG	EFI	Total
Capacity			009						455				5.47	ř			000	070	
School		A. Lorne Cassidy ES					Bridlewood Community ES				SH pairo V adol				OC Friends				

Programs: ENG = English Program with Core French, EFI = Early French Immersion, MFI = Middle French Immersion, SE = Special Education Utilization (UF%) = Total enrolment/capacity.

New Fernbank Elementary School Study

UF(%)	%2'66							%6.86				201 8%	0.0.7			/00 70	04.270		
Total	96	123	330	49	298		89	104	197	09	450	292	337	475	1104	121	103	305	529
SE								17			17								
80		22	28	11	61														
7		18	34	10	62														
9		12	43	10	65			14	24	19	22		72	62	134		17	54	71
5		17	44	8	69			12	32	21	99		65	89	133		14	49	63
4		14	44	10	68			16	37	20	73		57	69	126		20	45	65
က		18	48		99			18	35		53		58	80	138		23	51	74
7		12	45		57			16	32		48		49	93	142		18	52	70
-		10	44		54			11	37		48		36	103	139		11	54	92
YR 2	52				52		46				46	142			142	61			61
YR 1	44				44		43				43	150			150	60			09
Program	KGTN	ENG	EFI	MFI	Total		KGTN	ENG	EFI	MFI	Total	KGTN	ENG	EFI	Total	KGTN	ENG	EFI	Total
Capacity			009						455				5/17	i S			800	070	
School		A. Lorne Cassidy ES					Bridlewood Community ES				\ \ \ \ \ \ \ \ \ \ \ \ \ \ \ \ \ \ \) 1 2 3 3 3 3 3 3 3 3 3 3				Westwild Po			

Programs: ENG = English Program with Core French, EFI = Early French Immersion, MFI = Middle French Immersion, SE = Special Education Utilization (UF%) = Total enrolment/capacity.

New Fernbank Elementary School Study

UF(%)		100.0%							101.1%			7		21.4 8%	9,0:			80	03.0%	
Total	96	120	334	50	600		89	105	205	61	460		312	357	909	1175	131	114	314	559
SE								17			17									
œ		18	32	11	61															
7		12	34	6	55															
9		18	43	6	70			15	32	19	99			75	64	139		15	49	64
2		17	44	10	71			14	36	21	71			89	72	140		21	46	29
4		15	45	11	71			15	36	21	72			09	74	134		23	52	75
ю		18	47		92			16	31		47			63	98	149		24	53	77
2		12	44		56			17	34		51			53	100	153		19	22	74
-		10	45		55			11	36		47			38	110	148		12	29	71
YR 2	51				51		46				46		152			152	99			99
YR 1	45				45		43				43		160			160	65			65
Program	KGTN	ENG	EFI	MFI	Total		KGTN	ENG	EFI	MFI	Total		KGTN	ENG	EFI	Total	KGTN	ENG	EFI	Total
Capacity		•	009						455					5.47	Ť			000	070	
School		A. Lorne Cassidy ES					Bridlewood Community ES					SH Sairo V adol	0 1 5 5 5 5 5 5 5 5 5 5 5 5 5 5 5 5 5 5			00 70 70 70	VY GOLWING TO			

Programs: ENG = English Program with Core French, EFI = Early French Immersion, MFI = Middle French Immersion, SE = Special Education Utilization (UF%) = Total enrolment/capacity.

New Fernbank Elementary School Study

UF(%)	100.2%								102.2%			7		%0 800	0/6:57			\0 \frac{1}{2}	90.7.	
Total	96	119	335	51	601		89	106	207	63	465		332	380	540	1252	142	130	335	209
SE								17			17									
&		12	33	10	55															
7		18	34	8	09															
9		18	43	11	72			17	36	20	73			78	89	146		22	46	89
2		18	45	11	74			13	32	22	02			73	22	150		24	23	77
4		14	45	11	70			14	32	21	67			65	62	144		24	54	78
က		17	46		63			17	34		51			67	93	160		26	22	83
7		12	45		22			17	34		51			56	106	162		21	09	81
~		10	44		54			11	36		47			41	117	158		13	92	78
YR 2	52				52		46				46		162			162	72			72
YR 1	44				44		43				43		170			170	70			70
Program	KGTN	ENG	EFI	MFI	Total		KGTN	ENG	EFI	MFI	Total		KGTN	ENG	EFI	Total	KGTN	ENG	EFI	Total
Capacity			009						455					547	Ì			000	070	
School	A. Lorne Cassidy ES					Bridlewood Community ES					\ \ \ \ \ \ \ \ \ \ \ \ \ \ \ \ \ \ \) 1 2 3 3 3 3 3 3 3 3 3 3 3 3 3 3 3 3 3 3								

Programs: ENG = English Program with Core French, EFI = Early French Immersion, MFI = Middle French Immersion, SE = Special Education Utilization (UF%) = Total enrolment/capacity.



COMMENT SHEET

New Fernbank E.S. Attendance Boundary Study

23 May 2019

Name	
Affiliation (School/Other)	Email address *

Email: newfernbankes@ocdsb.ca

Fax: 613-820-6968

Mail: New Fernbank Elementary School Study,

Planning Department at 133 Greenbank Road, Nepean, Ontario, K2H 6L3

Please be advised that by submitting written comments to the Ottawa-Carleton District School Board you acknowledge and understand that any personal information appearing on your message such as, but not limited to: name, address, email address - as defined by the Municipal Freedom of Information and Protection of Privacy Act - may be disclosed publicly when your comments are circulated in connection with this issue.

^{*} The provision of an email address is optional.